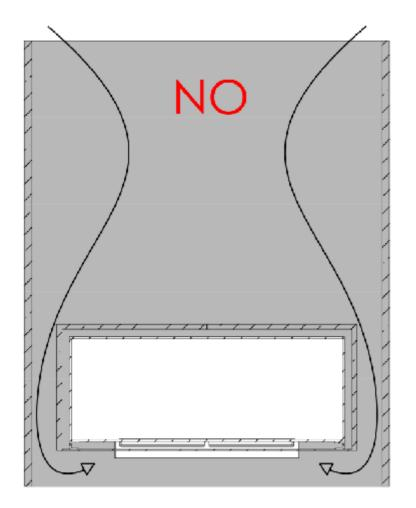
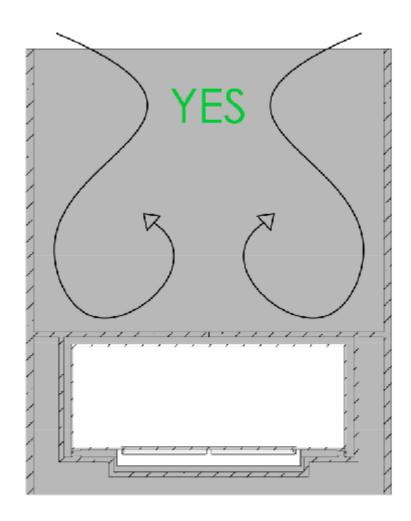


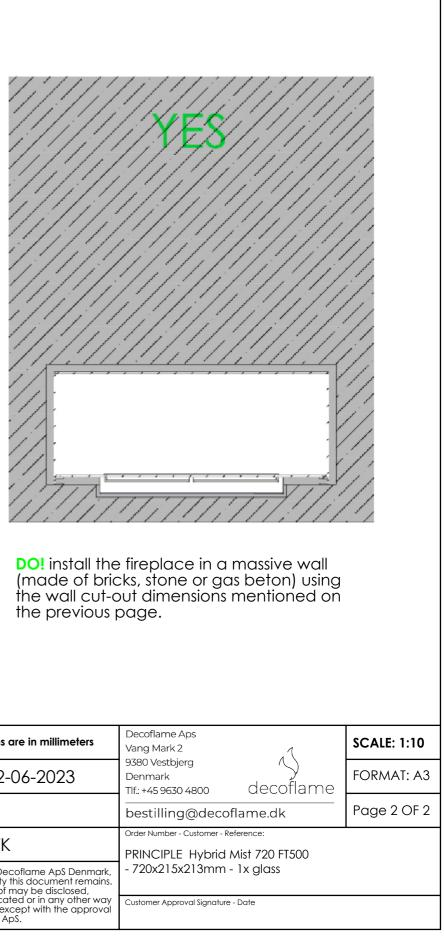
## **IMPORTANT INFORMATION** Particulars of the wall in which the fireplace shall be installed



**DO NOT!** install the fireplace in a wall construction which is open above and below the fireplace. The warm air will cause turbulences inside this hollow construction which will have a negative impact on the flames.



**DO!** install the fireplace in an open-wall construction, which is closed above and below the fireplace. Make sure to create a closed cavity for the section below the base plate of the fire.



Dimensions are in millimete	
Date	22-06-2023
REVISION:	
Author:	TTK
whose p No part copied, made us	ht of Decoflame ApS Den roperty this document rer thereof may be disclosed duplicated or in any othe se of, except with the app flame ApS.